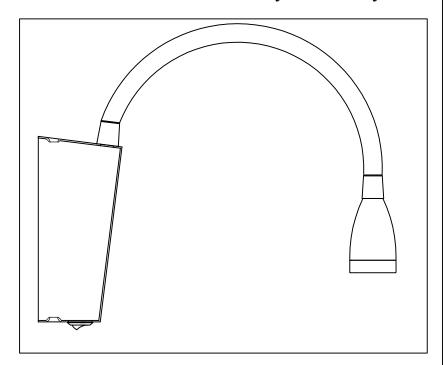
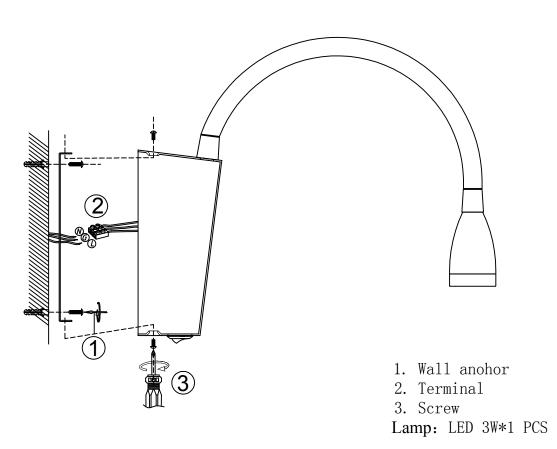
ENGLISH

Specification of installation

In order to ensure safety use, please notice the following items:

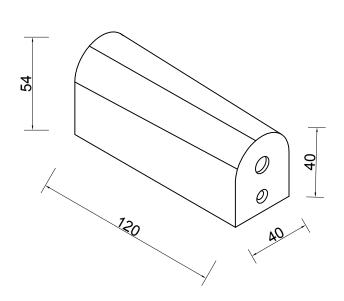
- . Read and understand the whole Specification.
- . Suitable for the use of 220-240V and 50-60Hz.
- . Please wear gloves as installment and avoid rot on the surface of plaetng.
- . Must be installed on the fixed places and be checked annually.
- . Please tum off the lighting source by soft cloth as cleaning prohibited to use of rotted detergent.
- . Please connect with the local sales service center when there are any abnomality.





Product coding: CLT 213W BS

BASE SIZE:



FIXTURE SIZE:

